
PRESENTED BY: CHARTER ITINERARY

# Emerging Trends in Global Charter Destinations AMACRO OUTLOOK



#### **Trends Within Established Charter Destinations** Macro Outlook

## Mediterranean

We see a clear downward trend in popularity of West Med as a region, with a **11% drop** in number of itineraries created over the period 22-24.

Conversely, we see a 20% increase in the popularity of **East Med** as a region over the same period, driven primarily by a 20% increase in the number of itineraries created for Croatia, closely followed by Greece and Turkey.

## US S.E coast, **Bahamas, Caribbean**

Generally, the region as a whole has remained stable over the period, however, we see a sharp increase of 55% in itineraries created for the US East Coast (Florida) and a **15% decrease** for the Bahamas.



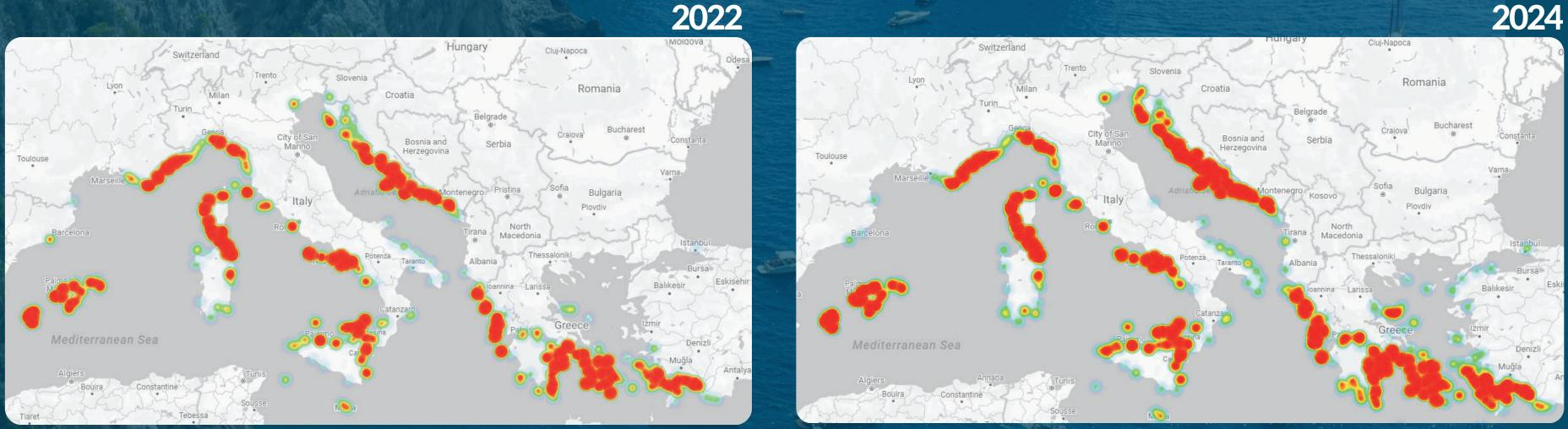






# 2022 vs 2024 Summer Season in West vs East Mediterranean

Macro Outlook



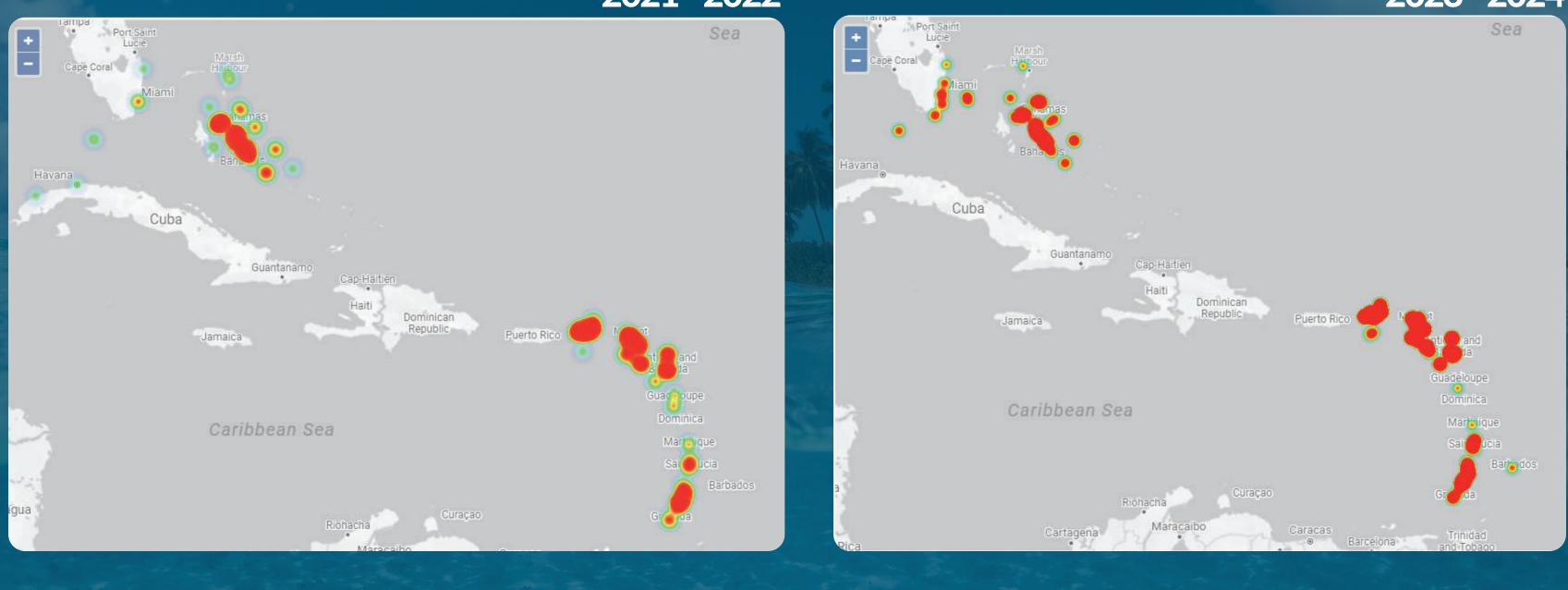
-

• West Mediterranean region sees 11% drop in Itinerary creation (2022-2024).

• East Mediterranean region sees 20% Increase in activity (2022-2024), led primarily by Croatia.



#### 2022 vs 2024 Winter Season in US S.E Coast, Bahamas & Caribbean Macro Outlook




2021 - 2022

• US South East Coast (Florida) sees 55% increase in number of itineraries created, whilst Bahamas declines by 15%

#### 2023 - 2024

#### **Trends of Emerging Charter Destinations** Macro Outlook

Emerging charter destinations have been defined below, with corresponding indication of growth/decline in number of itineraries created for each region over the period 2022 to 2024 and primary drivers thereof:



There is a clear trend - Eastern shores are drawing growing interest from charter clients away from the Western Hemisphere.

## 2022 - 2024

#### **Indian Ocean**

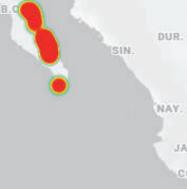
21%

31%



#### Emerging Destinations Showing Decline Over The 2022 vs 2024 Seasons Macro Outlook 2022 - 2023 2023 - 2024 **Central America** Gulfof COAL NE Mexico DUR: TAM Gulf of Mexico Havana N.L. DUR. TAM S.L.P. Mexico Cuba NAY. GUAN. S.L.P. YUC. HID. Cuba JAL. NAY Xalap MEX. MICH. GUAN. COL YUC: HID: 0.84 5. PUE. JAL. TAB Xalap MÉX. GUE. MICH. 8 PUE DAX. GUE Guatemala OAX: Honduras Guatemala City® Guatemala El Salvador Honduras Guatemala City® Nicaragua El Salvador Nicaragua






**Central America** 





#### Emerging Destinations Showing Decline Over The 2022 vs 2024 Seasons Macro Outlook



#### 2022 + 2023



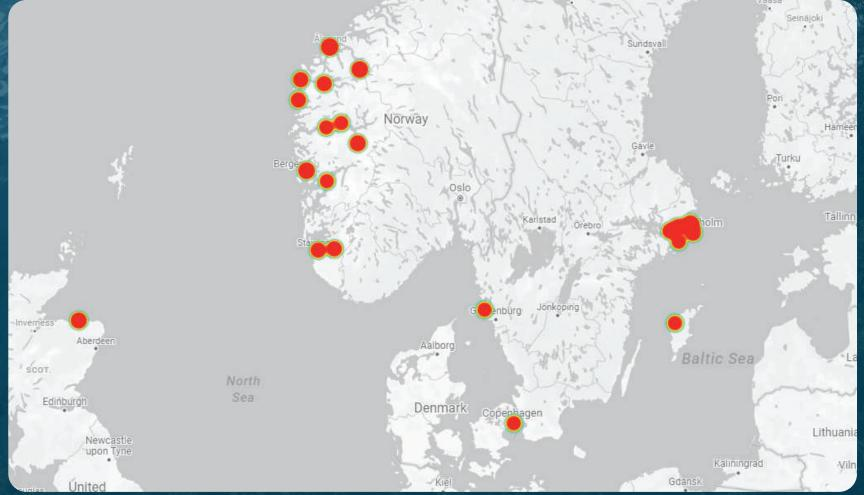
South Pacific Ocean

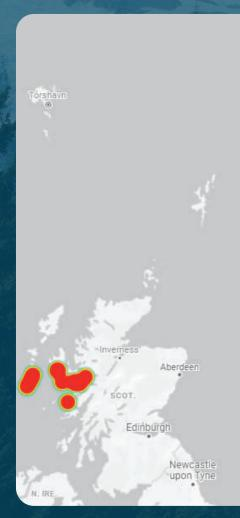


#### Emerging Destinations Showing Growth Over The 2022 vs 2024 Seasons Macro Outlook

2021 + 2022

#### Northern Europe

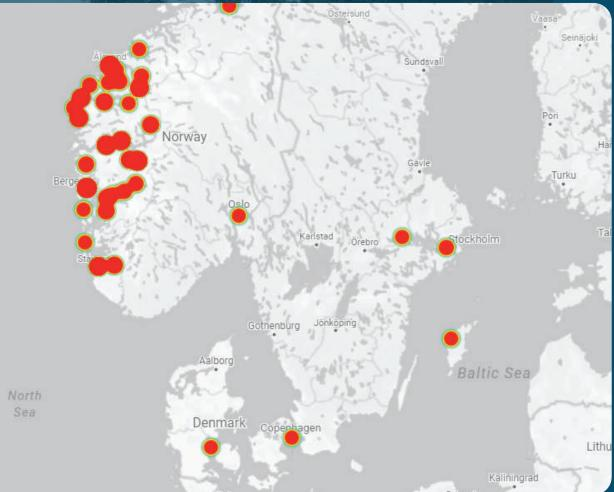




#### Northern Europe



#### 2023+2024

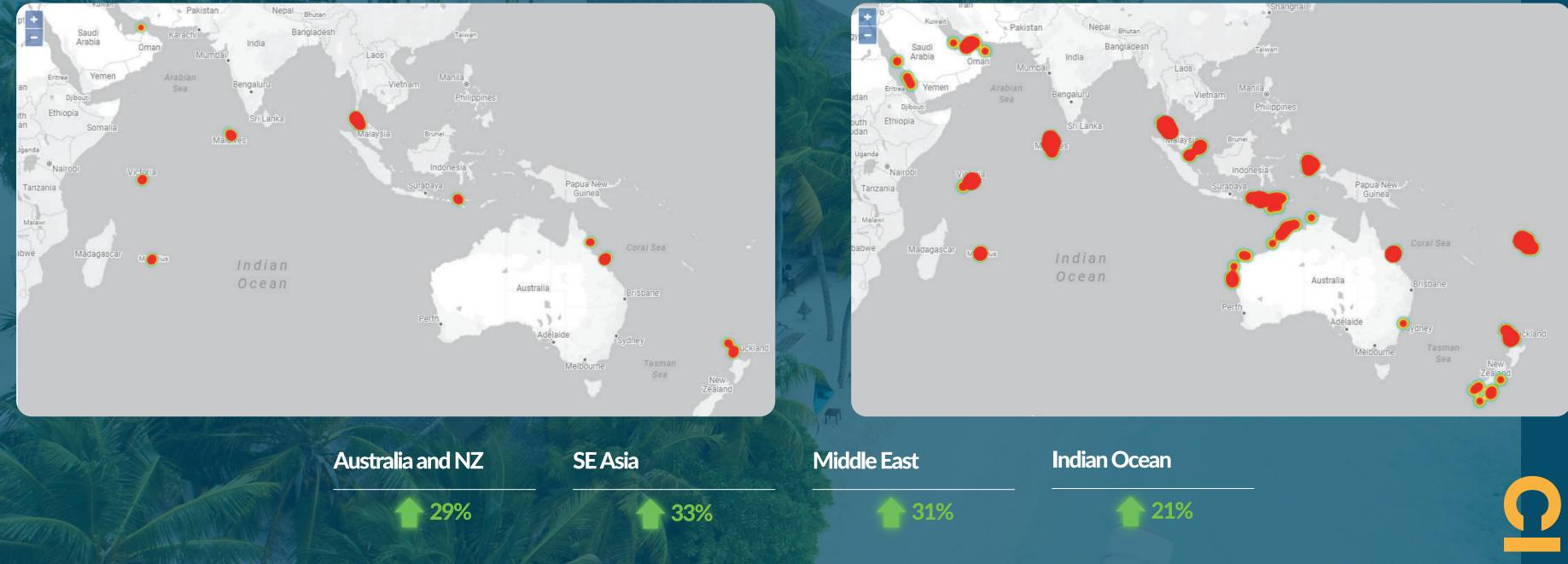




#### Emerging Destinations Showing Growth Over The 2022 vs 2024 Seasons Macro Outlook

#### **Eastern Hemisphere**

### 2021 + 2022



#### 2023 + 2024



# THANKYOU FORLISTENING